

#### **Bosnia & Herzegovina**

# Roadmap for lignocellulosic biomass and relevant policies for a bio-based economy in 2030

Calliope Panoutsou, Asha Singh & Petar Gvero

c.panoutsou@imperial.ac.uk; gvero.petar@gmail.com







This project is co-funded by the European Union within the 7th Frame Programme. Grant Agreement n°608622. The sole responsibility of this publication lies with the author. The European Union is not responsible for any use that may be made of the information contained therein

# What types of lignocellulosic biomass are included in the analysis?

Lignocellulosic biomass in this analysis includes:

- Forest biomass from primary forestry productions (fellings), primary field residues and secondary forest industry residues;
- Agricultural biomass from primary field activities;
- Biowastes and post consumer wood;
- Dedicated perennial crops.

### Context

The roadmap provides scientific evidence for policy, industry and regional stakeholders for the following issues:

- domestic, sustainable lignocellulosic biomass feedstock potentials at national/regional/local levels;
- resource and energy efficient value chains which are expected to be implemented at scale by 2030;
- Sustainability Risks;
- Key indicators per value chain;
- Policies that can facilitate uptake of indigenous lignocellulosic biomass;
- Recommended roadmap actions based on current good practices.

## Key questions, addressed by S2Biom

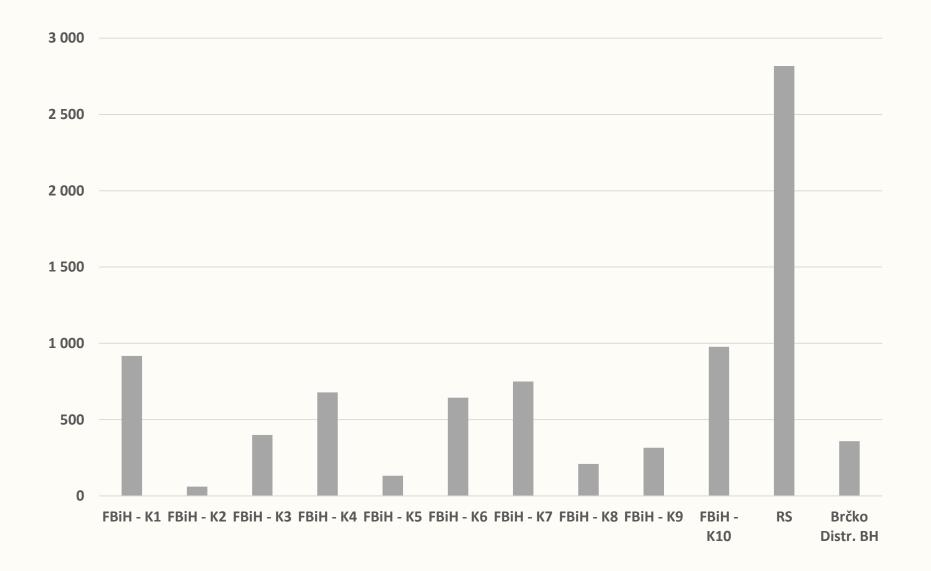
- Where is biomass found?
- What is estimated sustainable potential by 2030?
- What are the sustainable potentials by biomass type and where can they be found?
- How do feedstocks perform in terms of sustainability risks?
- Which value chains have high resource and energy efficiency?
- What is the national policy landscape?
- What future policy interventions can be considered based on good practice?

### Where is biomass found?

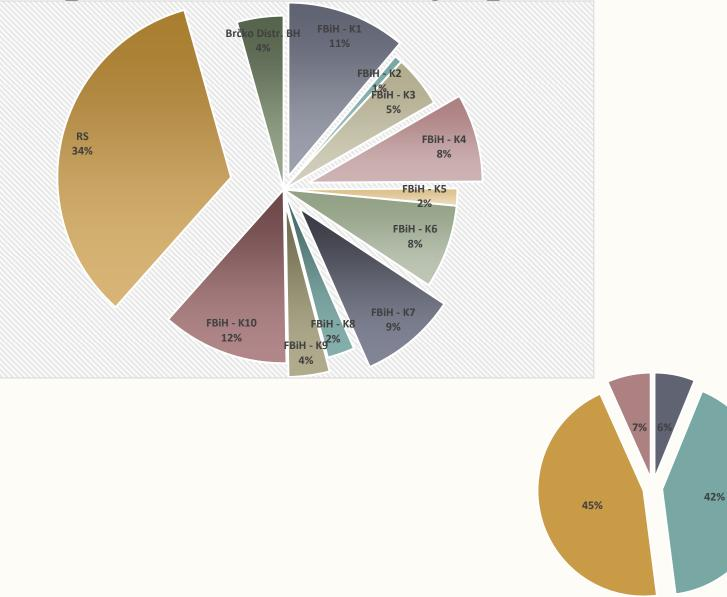
 The following slide presents a figure with total sustainable\* occurrence of lignocellulosic biomass by region, measured in '000 dry tonnes per year

\* The estimated potentials include sustainability criteria as required by the Renewable Energy Directive.

#### Total lignocellulosic biomass by region (in ,000 tonnes)



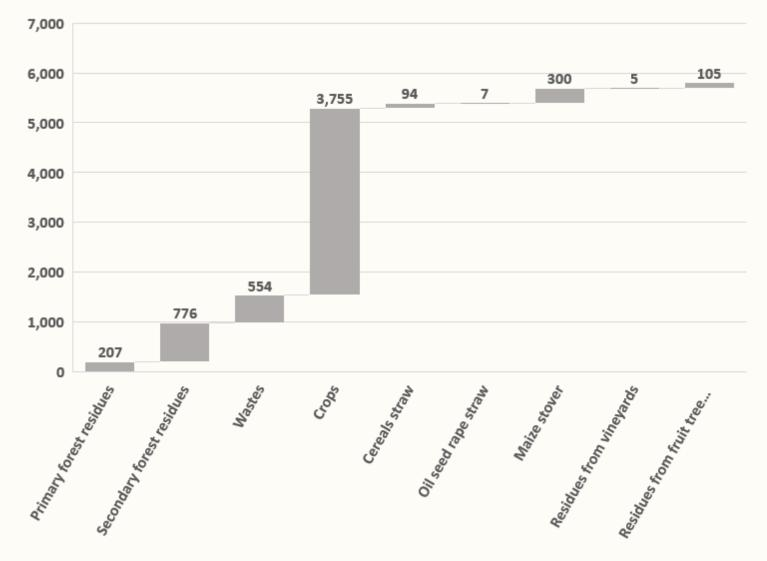
#### **Total lignocellulosic biomass by region & feedstock type**



## What is the availability per biomass type?


- Sustainable potential from residues, dedicated crops, biowastes and post consumer wood totals 5.8m dry tonnes / year.
- Primary forestry production accounts for an additional 2.5m dry tonnes / year.
- The following slide presents a graph of potential available lignocellulosic biomass by source, excluding primary forestry production.

# Lignocellulosic biomass availability by source by 2030 ('000 dry tonnes)



# What are the sustainable potentials by biomass type and where can they be found?

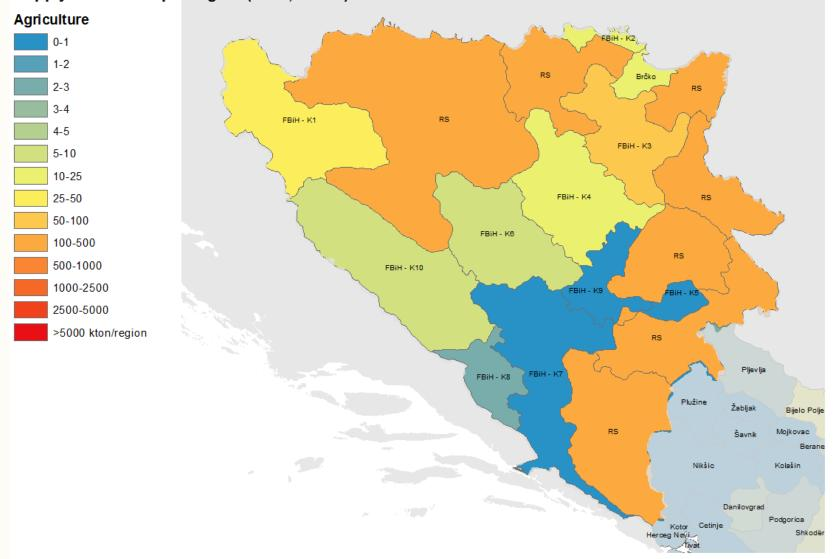
- The following slides present maps of estimated sustainable potential lignocellulosic biomass by region and by main source, namely:
  - Forest (primary forestry production, field residues and secondary forest residues)
  - Agriculture (primary field residues and tree prunings)
  - Biowastes and post consumer wood
  - Dedicated perennial crops



Annual sustainable potential up to 3.46m dry tonnes

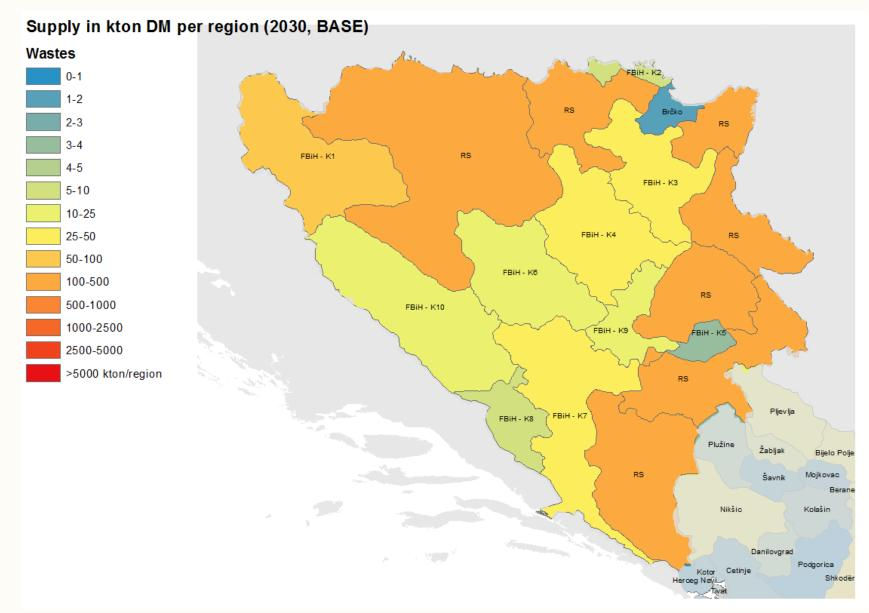
### Agriculture

Supply in kton DM per region (2030, BASE)



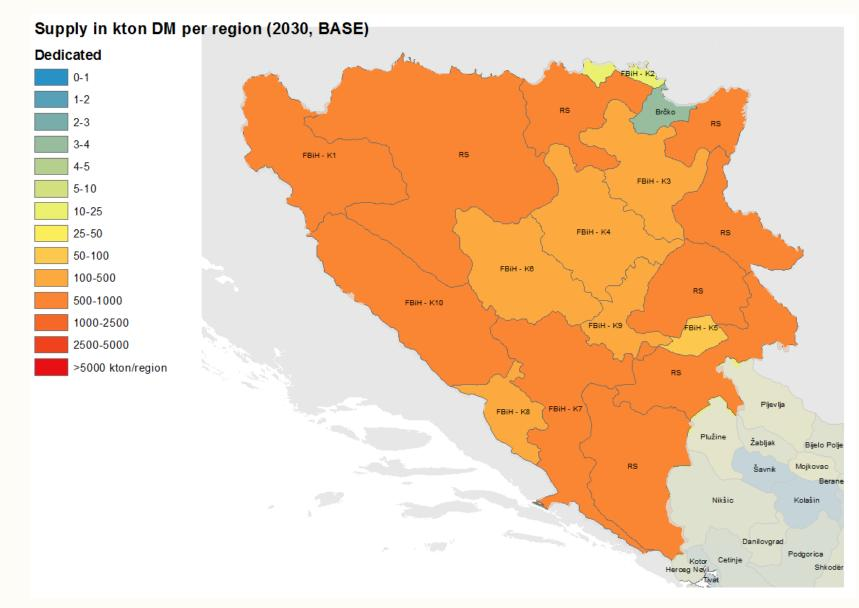
Annual sustainable potential up to 0.51m tonnes

#### **Biowastes and post consumer wood**



Annual sustainable potential up to 0.55m tonnes

#### **Dedicated perennial crops**



Annual sustainable potential up to 3.76m tonnes

# How do feedstocks perform in terms of sustainability risks?

Feedstock	i	, , , , ,	; moderate- yellow; low- green)	i	1
		Land use (iLUC risk)	Biodiversity	Soil & Carbon stock	Water
	Stemwood from thinnings &				
Primary forestry production					
	Stem and crown biomass from		Loss of dead wood and stumps may	Increased risk of soil erosion;	
Primary forestry production	· · ·		negatively influence species diversity	risk to loose soil organic carbon;	
	Logging residues from final		and soil fauna. Contrary to this, leaving	risk to loose nutrients and risk of	
rimary forestry residues	fellings		them all on the ground may result in	reduced soil fertility and soil	No effect on the quantity; If no removal lea
				structure when overharvesting	to increased fertilisation the leaching on N
Primary forestry residues	Stumps from final fellings	None	and negative impacts on vegetation	forest residues	water may increase.
econdary residues from					
wood industries	Saw mill residues			There are debates that using the	
Secondary residues from	Other wood processing			wood in panel boards, creates a carbon stock in comparison to	
wood industries	industry residues	None	None	combustion of the wood	None
	industry residues	None	None		None
				Moderate risk to loose soil	
Agricultural residues	Straw/stubbles			organic carbon when	
			Biodiversity loss when harvesting too	overharvesting crop residues;	
	Woody prunning & orchards		many crop residues. This may also have	risk to loose nutrients when	
Agricultural residues	residues	None	adverse effect on soil biodiversity	overharvesting	None
Secondary residues of	By-products and residues from				
ndustry utilising	food and fruit processing				
agricultural products	industry	None	None	None	None
				Positive in regions	
				where it avoids	
				landfill; Digested	
				organic waste is a	
			Positive in regions	source of soil	
Biodegradable municipal			where it avoids	improving	Lower risk of water pollution in regions
waste	Biodegradable waste	None	landfill	material.	where it avoids landfill
	Hazardous post consumer				
Post consumer wood	wood		Positive in regions	Positive in regions	
	Non hazardous post consumer		where it avoids	where it avoids	Lower risk of water pollution in regions
Post consumer wood	wood	None	landfill	landfill	where it avoids landfill
				Potential use of	
			Can provide winter shelter;	marginal lands,	In arid circumstances ground water
		Lieben leed one duction	birds nesting inside plants;	which can increase soil	abstraction and depletion possible
		Higher land productivity	may, however, destroy sensitive	quality and soil carbon stock;	because of deep roots; Some use of fertilise
		when marginal lands used; in case of agricultural	habitats (e.g. Steppic habitats, High Nature Value farmland,	Can damage soil structure (e.g. Harvesting, root	/ pesticides which can be leached to ground water and pollute
Perennial lignocellulosic	Miscanthus, switchgrass, giant		biodiversity rich grasslands) when	removal after 20	habitats, but effect is

# How do feedstocks perform in terms of sustainability risks?

Feedstock		Sustainability risks (high- red; moderate- yellow; low- green)				
		Land use (iLUC risk)	Biodiversity	Soil & Carbon stock	Water	
	Stemwood from					
Primary forestry	thinnings & final					
production	fellings					
	Stem and crown					
Primary forestry	biomass from early					
production	thinnings					
Primary forestry	Logging residues					
residues	from final fellings					
Primary forestry	Stumps from final					
residues	fellings					
Secondary residues						
from wood industries	Saw mill residues					
	Other wood					
Secondary residues	processing industry					
from wood industries	residues					
Agricultural residues	Straw/stubbles					
	Woody prunning &					
Agricultural residues	orchards residues					
	By-products and					
Secondary residues	residues from food					
of industry utilising	and fruit processing					
agricultural products	industry					
Biodegradable						
municipal waste	Biodegradable waste					
	Hazardous post					
Post consumer wood	consumer wood					
	Non hazardous post					
Post consumer wood	consumer wood					
	Miscanthus,					
Perennial	switchgrass, giant					
lignocellulosic crops	reed, willow, poplar					

# Which value chains have high resource and energy efficiency?

- The following show value chains with relatively high efficiency in the following aspects
  - Energy efficiency
  - Greenhouse gas emissions
  - Air quality
  - Technological maturity

# Value chains: forest and agriculture

	Energy efficiency	Greenhouse gases	Air quality	Technological maturity		
	Combustion at small scale inclue	ding households				
Strength	High conversion efficiency with modern technology	Low fossil input in the value chain	-	Fully commercial, long experience		
Weakness	Older stoves have low conversion efficiency. Heat not always efficiently used.	-	High emissions from older wood stoves.	-		
	Combustion at small-medium scale including buildings					
Strength	High conversion efficiency	Low fossil input in the chain	-	Fully commercial, long experience		
Weakness	-	-	Emissions better than smaller scale but higher than natural gas.	-		
	Combustion at medium scale, h	eat led				
Strength	High conversion efficiency	Low input of fossil fuels; high GHG savings especially for Combined Heat and Power	Better control options for emissions	Fully commercial		
Weakness	-	-	Higher emissions than natural gas combustion.	-		
	Biochemical - lignocell. hydrolys	sis and fermentation				
Strength	-	High GHG savings in case of process integration and limited fossil input.	Ethanol has low emissions as transport fuel.	-		
Weakness	Around 50% conversion efficiency	-	-	Pre-commercial phase		

# Value chains: wastes

	Energy efficiency	Greenhouse gases	Air quality	Technological maturity			
	Waste incineration and energy re	ecovery					
Strength	Adding energy recovery to waste management improves its pathway; high efficiency if CHP	High GHG benefit, particularly compared to landfill (avoided methane emissions); energy recovery substitutes fossil fuels	lf landfill is avoided, lower air emissions.	Fully commercial			
Weakness	Relatively low net energy output; auxiliary fuel may be required due to low calorific value of fuel	-	Issues in terms of emissions of waste incineration. Emission control is circa one third of project cost.	-			
	Combustion at medium scale, he	eat driven)					
Strength	>85% conversion efficiency in case of heat only; 65-85% efficiency for CHP installations.	Low input of fossil fuels; especially in case of CHP GHG savings can be high	Better control options for PM emissions compared to small scale installations.	Fully commercial			
Weakness	-	-	Still higher PM emissions than natural gas combustion.	-			
	Gasification & CHP at medium scale - heat driven						
Strength	Up to 80% conversion efficiency, depending on heat only or CHP installations.	Low/no input of fossil fuels; especially in case of CHP GHG savings can be high	Low emissions of gas engine or turbine	(Early) commercial			

### Key indicators per value chain

			Cumulative energy demand	Non-renewable energy requirement (GJ non- renewable inputs/GJ	(€ outputs- € inputs (excl.biomass), per dry tonne of biomass input at plant gate)	GHG reduction, compared to reference	energy carriers (€/GJ	Jobs in FTE along
	Households	Residential wood chips boilers - small scale (10-25 kW)	1.39 GJ/GJ	0.044 GJ/GJ	188 €/ton d.m.	92%	17 €/GJ	3 FTE/ MWth
S	Services	Wood chip boilers-large size (50 kW)	1.24 GJ/GJ	0.039 GJ/GJ	211 €/ton d.m.	93%	13 €/GJ	3.5 FTE/ MWth
iomas		CHP using solid biomass > 15MW	2.79 GJ/GJ	0.088 GJ/GJ	198 €/ton d.m.	93%	30 €/GJ	3.8 FTE/ MWth
Forest biomass	Industry	CHP using solid biomass 0.5 - 15 MW	1.31 GJ/GJ	0.042 GJ/GJ	280 €/ton d.m.	95%	19 €/GJ	3.5 FTE/ MWth
So	HOUSANOIDS SATVICAS	Straw and agricultural residues for small scale local heating plants	1.39 GJ/GJ	0.089 GJ/GJ	170 €/ton d.m.	88%	18 €/MJ	3 FTE/ MWth
Agricultural biomass	Industry	Straw and agricultural residues for CHP > 10 MW	1.31 GJ/GJ	0.084 GJ/GJ	253 €/ton d.m.	92%	20 €/GJ	3.8 FTE/ MWth
ultura	Utility	Direct co-firing coal process	1.21 GJ/GJ	0.030 GJ/GJ	253 €/ton d.m.	96%	20 €/GJ	3.5 FTE/ MWth
Agric	Bioethanol 2 <sup>nd</sup>	Cellulose-EtOH	2.44 GJ/GJ		144 €/ton d.m.		· · · · ·	3.5 FTE/ MWth
tes		anaerobic digestion & medium scale CHP	2.00 GJ/GJ	0.007 GJ/GJ	197 €/ton d.m.	88%	28 €/GJ	2 FTE/ MWth
Biowastes	Transport	anaerobic digestion + upgrading to methane	1.56 GJ/GJ	0.071 GJ/GJ	122 €/ton d.m.	81%	14 €/GJ	2.5 FTE/ MWth

# What is the national policy landscape?

- The following slides provide diagrams to illustrate how existing policies / measures support one or more of the following:
  - Biomass supply
  - Logistics
  - Conversion
  - Distribution
  - End use
- Policies / measures are categorised as: (1) Regulation, (2)
  Financing and (3) Information

\* Policy mapping and respective recommendations are the result of intensive review but as the field is dynamic the authors appreciate there may be missing elements.

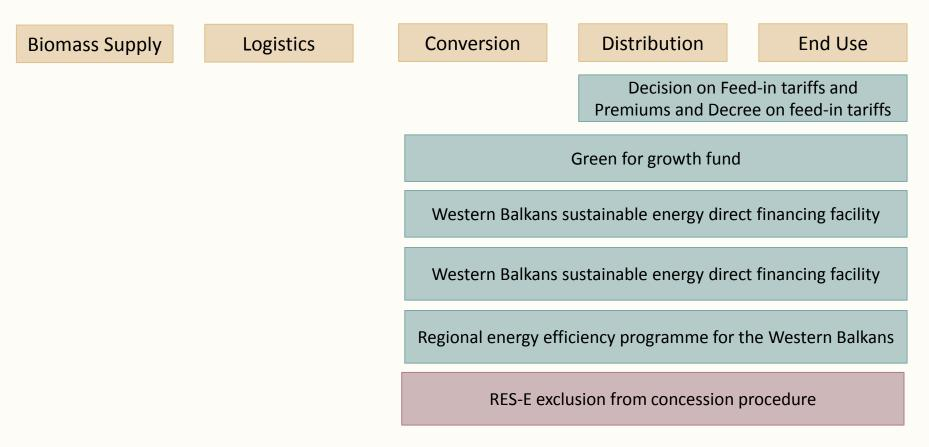
### **Current policy: forest**

Biomass Supply	Logistics	Conversion	Distribution	End Use	
Rulebook on subsidies for agriculture and rural development			Decision on Feed-in tariffs and Premiums and Decree on feed-in tarif		
			Green for growth fund		
		Western Balkans sustainable energy direct financing faci			
		Western Balkans	sustainable energy dire	ct financing facility	
		Regional energy ef	ficiency programme for	the Western Balkans	
		RES-E exc	clusion from concession	procedure	

# **Current policy: agriculture & dedicated crops**

Biomass Supply	Logistics	Conversion	Distribution	End Use		
Rulebook on subsidies for agriculture and rural development			Decision on Feed-in tariffs and Premiums and Decree on feed-in tarif			
		Green for growth fund				
		Western Balkan	s sustainable energy direc	ct financing facility		
			Western Balkans sustainable energy direct financing facility			
		Regional energy e	efficiency programme for t	the Western Balkans		
		RES-E ex	clusion from concession (	procedure		

### **Current policy: wastes**

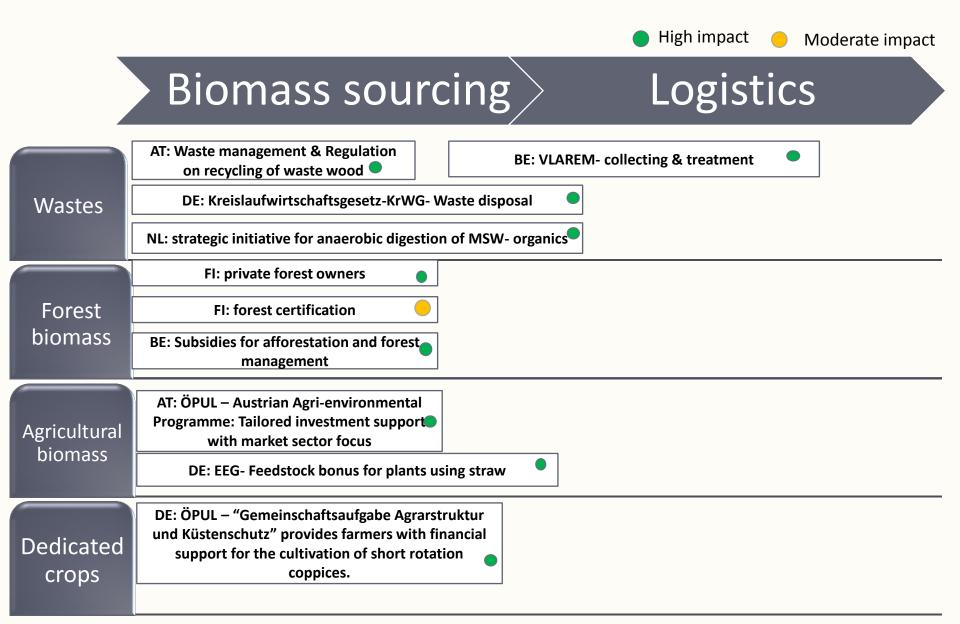


# What improvements can be made based on good practice?

- The following slides illustrates selected policies from Member States that have had significant positive impact in promoting the use of lignocellulosic biomass
- Based on this Good Practice, recommended new policies are shown (shaded boxes) to complement existing policies

<sup>\*</sup> Policy mapping and respective recommendations are the result of intensive review but as the field is dynamic the authors appreciate there may be missing elements.

### **Good Practice- Feedstocks**



### **Good Practice- End use sectors**

dood l'hactice End disc sectors						
	Conversion	Distributior		End Use		
	UK: Renewable Heat Initiatives (RHI) ●	AT: Climate and En	ergy Fund-Subs	idy scheme wood heating. 💊		
		NL: Energy Investmen	t Allowance (El	A), tax reductions for boilers ●		
Heat	[	ES: BIOMCASA I &	II, funding for	efficient use of biomass		
	DE: repayment bonus from market prog	ram (MAP) and soft loans v	vith low interes	t rates public sector bank KfW ●		
	AT: Green Electricity Act & CHP Act: refines	scales of applications and types and end uses.	target specific s	ectors and biomass resource		
СНР	DE: Renewable Energy Sources Act 2014 - Act (EEG 2014); Market premium (in EEG § 35); Flexibility premium for existing installations (EEG, § 54)					
	UK:Renewables Obligation (RO) scheme, based on green certificates favouring certain technologies					
		DE: Federal Immiss	on Control Act	(BlmSchG) 😑		
Transport	UK: Renewable Transport Fu and certificatior			Tax Act (EnergieStG) : It for transport biofuels 😑		
biofuels	of a liquid fuel is	on Liquid Fuels, a taxatior taxed separately, based or emission, meaning reduce	its energy cont	tent and carbon		
			DE:	National Bioeconomy Strategy		
Biobased products			DE:	National Bioeconomy Strategy		
products	S	E : Swedish Research and I	novation Strate	egy for a Bio-based Economy		

High impact

Moderate impact

### **Recommended new policy\*: forest**

Biomass Supply	Logistics	Conversion	Distribution	End Use		
Rulebook on subsidies for agriculture and rural development			Decision on Fee Premiums and Decre			
		Green for grow	th fund: <b>Subsidy scheme</b>	e wood heating		
		Western Balkans	sustainable energy direc	t financing facility		
		Western Balkans	sustainable energy direc	t financing facility		
		Regional energy efficiency programme for the Western Balkans				
Forest Act: Elaborate on restrictions related to sustainability (e.g.		RES-E exclu	usion from concession p	rocedure		
concerning de-/ re-	/afforestation).	Combined Heat	and Power Act			
Regulation on recycli	ng of waste wood		tariffs: introduce ecific diameters			
Forest Cert	ification	cuttings; thi	innings, etc.			
		Fixed p	remiums			
		Standard containi	ng emission limits for w	ood boilers		
Regulations Fina	ancing Informatio	n				

#### \*Shaded boxes show recommended new measures

#### **Recommended new policy: agriculture & dedicated crops**

Biomass Supply	Logistics	Conversion	Distribution	End Use			
Rulebook on subsidies f rural develo	Ŭ		Decision on Feed-in tariffs and Premiums and Decree on feed-in tariffs				
			Green for growth fund: Subsidy scheme heating with agricultural residues, pellets from crops				
		Western Balkans sustainable energy direct financing facility					
		Western Balkans sustainable energy direct financing facility					
		Regional energy effi	ciency programme for t	the Western Balkans			
		RES-E excl	usion from concession	procedure			
		Combined Heat	t and Power Act				
Standards for agric	Standards for agricultural biomass    Decree on feed-in tariffs: introduce      premiums for agricultural residues and    dedicated crops						
Fixed premiums							
Regulation on agricultural raw materials for biofuels and bioliquids							
Regulations Financing Information							

# **Recommended new policy: wastes**

<b>Biomass Supply</b>	Logistics	Conversion	Distribution	End Use		
Waste	e Management Strate	egy	Decision on Feed-in tariffs and Premiums and Decree on feed-in tariffs			
			Green for growth fund			
		Western Ba	lkans sustainable energy dire	ct financing facility		
		Western Ba	lkans sustainable energy dire	ct financing facility		
		Regional energional energi	Regional energy efficiency programme for the Western Balkans			
		RES	RES-E exclusion from concession procedure			
		Combine	ed Heat and Power Act			
Standards for	biowastes		feed-in tariffs: <b>introduce</b> iums for biowastes			
		F	ixed premiums			
Regulations	Financing	ormation	Biomethane injection			

# Conclusions

- The national lignocellulosic biomass potential in Bosnia & Herzegovina is 5.8m dry tonnes / year.
- The existing policy framework is rather weak and the study has recommended a number of new laws, strategies standards and financial mechanisms to help Bosnia & Herzegovina realise its potential for a bio based economy by 2030.

# **Further reading**

#### www.s2biom.eu

 Deliverable 1.8: A spatial data base on sustainable biomass cost-supply of lignocellulosic biomass in Europe - methods & data sources. From: Dees, M., B.
 Elbersen, J. Fitzgerald,, M. Vis, P. Anttila, N. Forsell, J. Ramirez-Almeyda, D. García Galindo, B. Glavonjic, I. Staritsky, H. Verkerk, R. Prinz, A. Monti, S.Leduc, M. Höhl, P.
 Datta, R. Schrijver, M. Lindner, J. Lesschen, K. Diepen & J. Laitila (2016):

http://www.s2biom.eu/en/publications-reports/s2biom.html

- www.biomass-tools.eu click in main menu on 'Biomass chain data' ---> 'Biomass characteristics'
- www.biomass-tools.eu click in main menu on 'Data downloads'





#### Maps: DLO Altera, 2016







This project is co-funded by the European Union within the 7th Frame Programme. Grant Agreement o<sup>6</sup>608622. The sole responsibility of this publication lies with the author. The European Union is not responsible for any use that may be made of the information contained therein.