

Serbia

Roadmap for lignocellulosic biomass and relevant policies for a bio-based economy in 2030

Calliope Panoutsou, Asha Singh, Dejan Stojadinovic, Branko Glavonjic; Dragoslava Stojiljkovic

c.panoutsou@imperial.ac.uk; dejan.stojadinovic@energytransition.rs; branko.glavonjic@sfb.bg.ac.rs; dstojiljkovic@mas.bg.ac.rs







What types of lignocellulosic biomass are included in the analysis?

Lignocellulosic biomass in this analysis includes:

- Forest biomass from primary forestry productions (fellings), primary field residues and secondary forest industry residues;
- Agricultural biomass from primary field activities;
- Biowastes and post consumer wood;
- Dedicated perennial crops.

Context

The roadmap provides scientific evidence for policy, industry and regional stakeholders for the following issues:

- domestic, sustainable lignocellulosic biomass feedstock potentials at national/regional/local levels;
- resource and energy efficient value chains which are expected to be implemented at scale by 2030;
- Sustainability Risks;
- Key indicators per value chain;
- Policies that can facilitate uptake of indigenous lignocellulosic biomass;
- Recommended roadmap actions based on current good practices.

Key questions, addressed by S2Biom

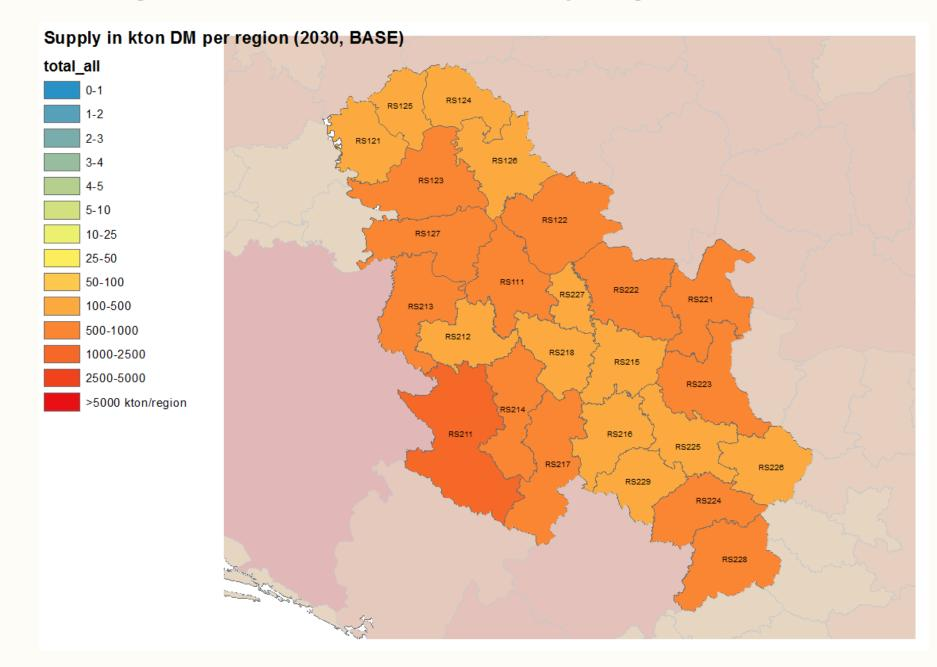
- Where is biomass found?
- What is estimated sustainable potential by 2030?
- What are the sustainable potentials by biomass type and where can they be found?
- How do feedstocks perform in terms of sustainability risks?
- Which value chains have high resource and energy efficiency?
- What is the national policy landscape?
- What future policy interventions can be considered based on good practice?

Where is biomass found?

The following slide presents a map with total sustainable*
 occurrence of lignocellulosic biomass by region, measured in
 '000 dry tonnes per year

^{*} The estimated potentials include sustainability criteria as required by the Renewable Energy Directive.

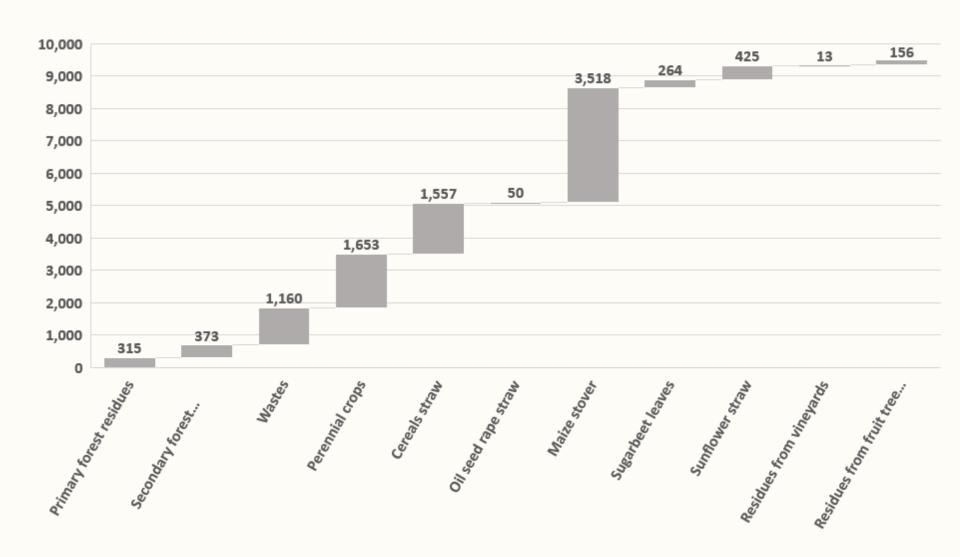
Total lignocellulosic biomass by region



What is the availability per biomass type?

- Sustainable potential from residues, dedicated perennial crops, biowastes and post consumer wood totals 9.5m dry tonnes / year.
- Primary forestry production accounts for an additional 2.9m
 dry tonnes / year.
- The following slide presents a graph of potential available lignocellulosic biomass by source, excluding primary forestry production.

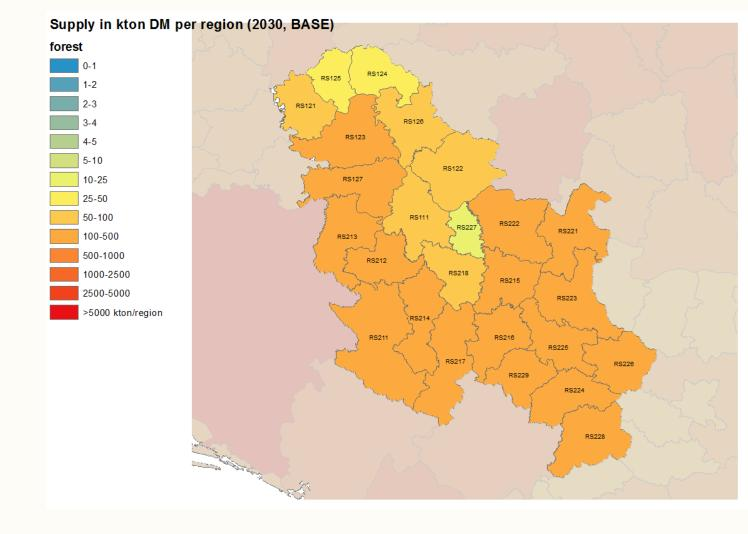
Lignocellulosic biomass availability by source by 2030 ('000 dry tonnes)



What are the sustainable potentials by biomass type and where can they be found?

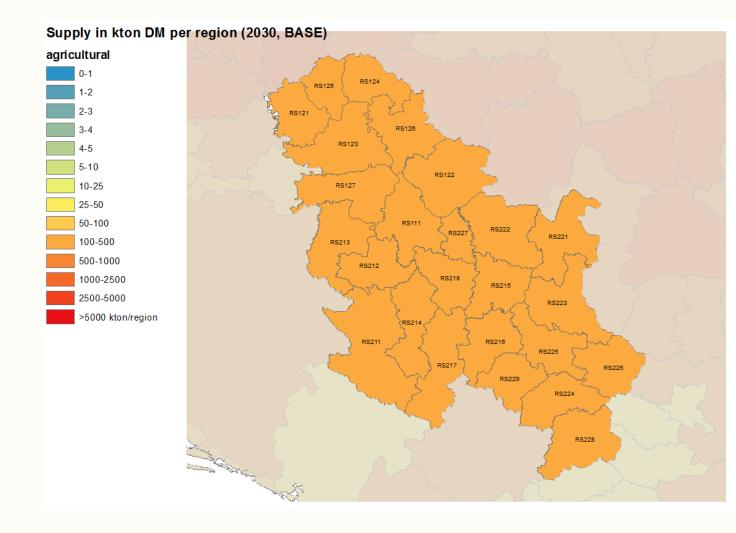
- The following slides present maps of estimated sustainable potential lignocellulosic biomass by region and by main source, namely:
 - Forest (primary forestry production, field residues and secondary forest residues)
 - Agriculture (primary field residues and tree prunings)
 - Biowastes and post consumer wood
 - Dedicated perennial crops

Forest



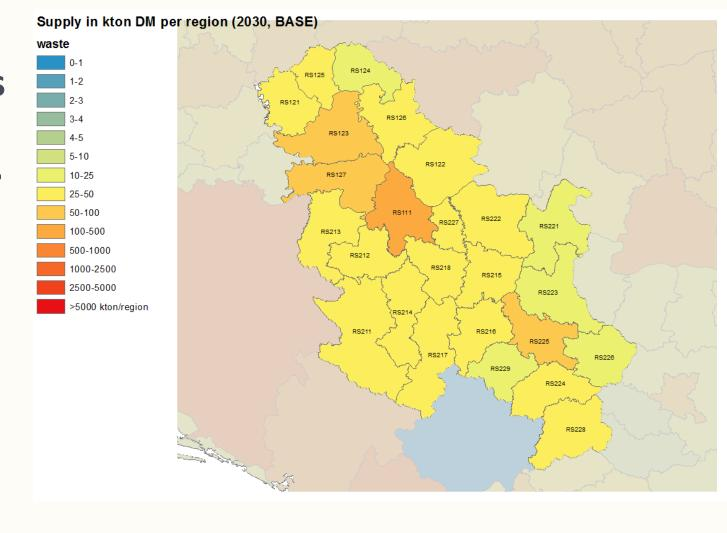
Estimated sustainable potential can reach up to 3.6m dry tonnes/ year

Agriculture



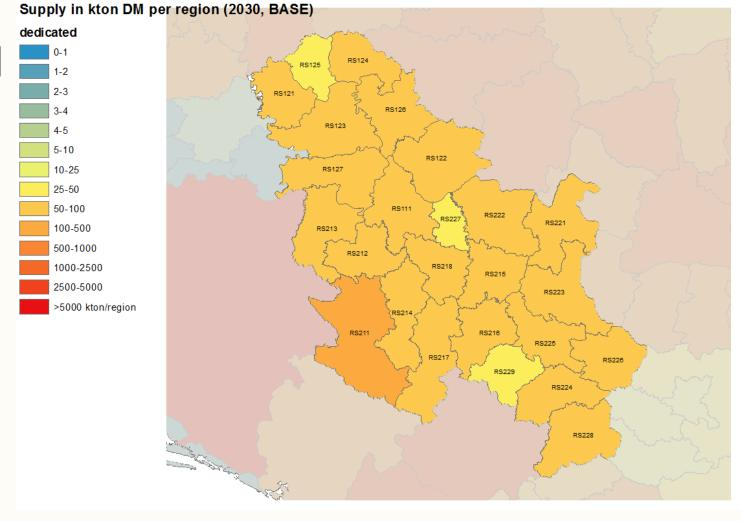
Estimated sustainable potential can reach up to 6m dry tonnes/ year

Biowastes and post consumer wood



Estimated sustainable potential can reach up to 1.2m dry tonnes/ year

Dedicated crops



■Estimated sustainable potential can reach up to 1.7m dry tonnes/ year

How do feedstocks perform in terms of sustainability risks?

Feedstock		Sustainability risks (high- red; moderate- yellow; low- green)			
		Land use (iLUC risk)	Biodiversity	Soil & Carbon stock	Water
	Stemwood from thinnings &				
Primary forestry production	· · · · · · · · · · · · · · · · · · ·				
	Stem and crown biomass from		Loss of dead wood and stumps may	Increased risk of soil erosion;	
Primary forestry production			negatively influence species diversity	risk to loose soil organic carbon;	
	Logging residues from final		and soil fauna. Contrary to this, leaving	risk to loose nutrients and risk of	f
Primary forestry residues	fellings		them all on the ground may result in	reduced soil fertility and soil	No effect on the quantity; If no removal lea
			increased fertilisation (N and wood ash)	structure when overharvesting	to increased fertilisation the leaching on N t
Primary forestry residues	Stumps from final fellings	None	and negative impacts on vegetation	forest residues	water may increase.
Secondary residues from					
wood industries	Saw mill residues			There are debates that using the	!
				wood in panel boards, creates a	
Secondary residues from	Other wood processing			carbon stock in comparison to	
wood industries	industry residues	None	None	combustion of the wood	None
				Moderate risk to loose soil	
Agricultural residues	Straw/stubbles			organic carbon when	
Agriculturur residues	Straw/stabbles	1		overharvesting crop residues;	
			Biodiversity loss when harvesting too	risk to loose nutrients when	
	Woody prunning & orchards		many crop residues. This may also have	overharvesting	
Agricultural residues	residues	None	adverse effect on soil biodiversity	0 T C T T C C C T C C C C C C C C C C C	None
Secondary residues of	By-products and residues from				
industry utilising	food and fruit processing				
agricultural products	industry	None	None	None	None
				Positive in regions	
				where it avoids	
				landfill; Digested	
				organic waste is a	
			Positive in regions	source of soil	
Biodegradable municipal			where it avoids	improving	Lower risk of water pollution in regions
waste	Biodegradable waste	None	landfill	material.	where it avoids landfill
	Hazardous post consumer				
Post consumer wood	wood		Positive in regions	Positive in regions	
	Non hazardous post consumer		where it avoids	where it avoids	Lower risk of water pollution in regions
Post consumer wood	wood	None	landfill	landfill	where it avoids landfill
				Potential use of	
			Can provide winter shelter;	marginal lands,	In arid circumstances ground water
			birds nesting inside plants;	which can increase soil	abstraction and depletion possible
		Higher land productivity	may, however, destroy sensitive	quality and soil carbon stock;	because of deep roots; Some use of fertilise
		when marginal lands	habitats (e.g. Steppic habitats,	Can damage soil	/ pesticides which can
		used; in case of agricultural	High Nature Value farmland,	structure (e.g. Harvesting, root	be leached to ground water and pollute
Perennial lignocellulosic	Miscanthus, switchgrass, giant	lands potential (indirect)	biodiversity rich grasslands) when	removal after 20	habitats, but effect is
crops		land use change;	introduced.	vears),	very limited.

How do feedstocks perform in terms of sustainability risks?

Feedstock		Sustainability risks (high- red; moderate- yellow; low- green)					
		Land use (iLUC risk)	Biodiversity	Soil & Carbon stock	Water		
	Stemwood from						
Primary forestry	thinnings & final						
production	fellings						
	Stem and crown						
Primary forestry	biomass from early						
production	thinnings						
Primary forestry	Logging residues						
residues	from final fellings						
Primary forestry	Stumps from final						
residues	fellings						
Secondary residues							
from wood industries	Saw mill residues						
	Other wood						
Secondary residues	processing industry						
	residues						
Agricultural residues	Straw/stubbles						
	Woody prunning &						
Agricultural residues	orchards residues						
	By-products and						
Secondary residues	residues from food						
of industry utilising	and fruit processing						
agricultural products	industry						
Biodegradable							
municipal waste	Biodegradable waste						
	Hazardous post						
Post consumer wood	consumer wood						
	Non hazardous post						
Post consumer wood	consumer wood						
	Miscanthus,						
Perennial	switchgrass, giant						
lignocellulosic crops	reed, willow, poplar						

Which value chains have high resource and energy efficiency?

- The following show value chains with relatively high efficiency in the following aspects:
 - Energy efficiency
 - Greenhouse gas emissions
 - Air quality
 - Technological maturity

Value chains: forest and agriculture

	Energy efficiency	Greenhouse gases	Air quality	Technological maturity			
	Combustion at small scale including households						
Strength	High conversion efficiency with modern technology	Low fossil input in the value chain	-	Fully commercial, long experience			
Weakness	Older stoves have low conversion efficiency. Heat not always efficiently used.	-	High emissions from older wood stoves.	-			
	Combustion at small-medium so	cale including buildings					
Strength	High conversion efficiency	Low fossil input in the chain	-	Fully commercial, long experience			
Weakness	-	-	Emissions better than smaller scale but higher than natural gas.	-			
	Combustion at medium scale, heat led						
Strength	High conversion efficiency	Low input of fossil fuels; high GHG savings especially for Combined Heat and Power	Better control options for emissions	Fully commercial			
Weakness	-	-	Higher emissions than natural gas combustion.	-			
	Biochemical - lignocell. hydrolys	sis and fermentation					
Strength	-	High GHG savings in case of process integration and limited fossil input.	Ethanol has low emissions as transport fuel.	-			
Weakness	Around 50% conversion efficiency	-	-	Pre-commercial phase			

Value chains: wastes

	Energy efficiency	Greenhouse gases	Air quality	Technological maturity			
	Waste incineration and energy recovery						
Strength	Adding energy recovery to waste management improves its pathway; high efficiency if CHP	High GHG benefit, particularly compared to landfill (avoided methane emissions); energy recovery substitutes fossil fuels	If landfill is avoided, lower air emissions.	Fully commercial			
Weakness	Relatively low net energy output; auxiliary fuel may be required due to low calorific value of fuel		Issues in terms of emissions of waste incineration. Emission control is circa one third of project cost.	-			
	Combustion at medium scale, heat driven)						
Strength	>85% conversion efficiency in case of heat only; 65-85% efficiency for CHP installations.	Low input of fossil fuels; especially in case of CHP GHG savings can be high	Better control options for PM emissions compared to small scale installations.	Fully commercial			
Weakness	-	_	Still higher PM emissions than natural gas combustion.	-			
	Gasification & CHP at medium scale - heat driven						
Strength	Up to 80% conversion efficiency, depending on heat only or CHP installations.	Low/no input of fossil fuels; especially in case of CHP GHG savings can be high	Low emissions of gas engine or turbine	(Early) commercial			

Key indicators per value chain

			Cumulative energy demand	Non-renewable energy requirement (GJ non-renewable inputs/GJ outputs)	(€ outputs- € inputs	compared to	energy carriers (€/GJ	Jobs in full time equivalents
	Households	Residential wood chips boilers - small scale (10-25 kW)	1.39 GJ/GJ	0.044 GJ/GJ	188 €/ton d.m.	. 92%	5 17 €/GJ	3 FTE/ MWth
	Services	Wood chip boilers-large size (50 kW)	1.24 GJ/GJ		211 €/ton d.m.			3.5 FTE/ MWth
iomas	Industry	CHP using solid biomass > 15MW	2.79 GJ/GJ	0.088 GJ/GJ	198 €/ton d.m.	93%	30 €/GJ	3.8 FTE/ MWth
Forest biomass		CHP using solid biomass 0.5 - 15 MW	1.31 GJ/GJ	0.042 GJ/GJ	280 €/ton d.m.	95%	19 €/GJ	3.5 FTE/ MWth
		Straw and agricultural residues for small scale local heating plants	1.39 GJ/GJ	0.089 GJ/GJ	170 €/ton d.m.	. 88%	5 18 €/MJ	3 FTE/ MWth
Agricultural biomass	Industry	Straw and agricultural residues for CHP > 10 MW	1.31 GJ/GJ	0.084 GJ/GJ	253 €/ton d.m.	92%	3 €/GJ	3.8 FTE/ MWth
ultura	Utility	Direct co-firing coal process	1.21 GJ/GJ	0.030 GJ/GJ	253 €/ton d.m.	. 96%	3 20 €/GJ	3.5 FTE/ MWth
Agric	Bioethanol 2 nd	Cellulose-EtOH	2.44 GJ/GJ		144 €/ton d.m.			3.5 FTE/ MWth
astes	Inductry/ Hitility	anaerobic digestion & medium scale CHP	2.00 GJ/GJ	0.007 GJ/GJ	197 €/ton d.m.	. 88%	5 28 €/GJ	2 FTE/ MWth
	Transport	anaerobic digestion + upgrading to methane	1.56 GJ/GJ	0.071 GJ/GJ	122 €/ton d.m.	. 81%	5 14 €/GJ	2.5 FTE/ MWth

What is the national policy landscape?

- The following slides provide diagrams to illustrate how existing policies / measures support one or more of the following:
 - Biomass supply
 - Logistics
 - Conversion
 - Distribution
 - Fnd use
- Policies / measures are categorised as: (1) Regulation, (2)
 Financing and (3) Information

^{*} Policy mapping and respective recommendations are the result of intensive review but as the field is dynamic the authors appreciate there may be missing elements.

Current policy: forest

Biomass Supply

Logistics

Forest Law

Law on National Parks

Forestry Development Strategy

Law on Environmental Protection

Strategy for Sustainable use of Natural Resources

Conversion

Distribution

End Use

Decree on feed-in tariffs

Budget Fund for Energy Efficiency of the Republic of Serbia

Green for growth fund

Regional energy efficiency programme for the Western Balkans

Western Balkans sustainable energy direct financing facility

Custom exemption for environmental equipment

German Climate and Technology Initiative

Regulations Financing

Information

Current policy: agriculture & dedicated crops

Biomass Supply

Logistics

Subsidies for agricultural production

Strategy for Sustainable use of Natural Resources

Law on Agricultural Land

Strategy of Agriculture and Rural Development

Law on Environmental Protection

Law on Agriculture and Rural Development

Conversion

Distribution

End Use

Decree on feed-in tariffs

Budget Fund for Energy Efficiency of the Republic of Serbia

Green for growth fund

Regional energy efficiency programme for the Western Balkans

Western Balkans sustainable energy direct financing facility

Custom exemption for environmental equipment

German Climate and Technology Initiative

Regulations

Financing

Information

Current policy: wastes

Biomass Supply

Logistics

Rulebook on management of waste oils

Rulebook on management of waste

Conversion

Distribution

End Use

Decree on feed-in tariffs

Budget Fund for Energy Efficiency of the Republic of Serbia

Green for growth fund

Regional energy efficiency programme for the Western Balkans

Western Balkans sustainable energy direct financing facility

Custom exemption for environmental equipment

German Climate and Technology Initiative

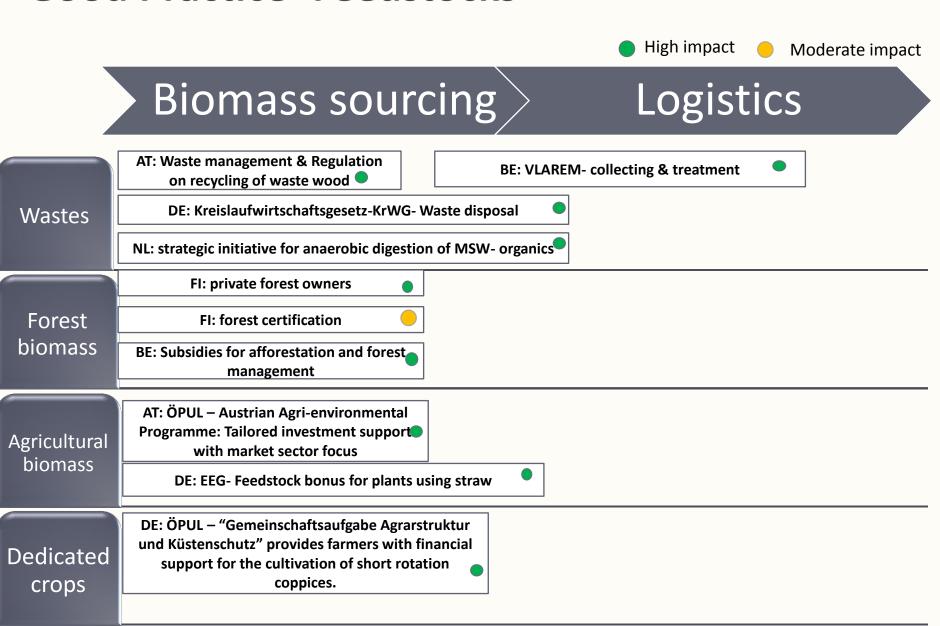
Regulations Financing Information

What improvements can be made based on good practice?

- The following slides illustrate selected policies from Member States that have had significant positive impact in promoting the use of lignocellulosic biomass
- Based on this Good Practice, recommended new policies are shown (shaded boxes) to complement existing policies

^{*} Policy mapping and respective recommendations are the result of intensive review but as the field is dynamic the authors appreciate there may be missing elements.

Good Practice- Feedstocks



Good Practice- End use sectors High impact Moderate impact Distribution **End Use** Conversion UK: Renewable Heat Initiatives (RHI) AT: Climate and Energy Fund-Subsidy scheme wood heating. NL: Energy Investment Allowance (EIA), tax reductions for boilers Heat ES: BIOMCASA I & II, funding for efficient use of biomass DE: repayment bonus from market program (MAP) and soft loans with low interest rates public sector bank KfW AT: Green Electricity Act & CHP Act: refines scales of applications and target specific sectors and biomass resource types and end uses. DE: Renewable Energy Sources Act 2014 - Act (EEG 2014); Market premium (in EEG § 35); Flexibility premium for CHP existing installations (EEG, § 54) UK:Renewables Obligation (RO) scheme, based on green certificates favouring certain technologies DE: Federal Immission Control Act (BImSchG) DE: Energy Tax Act (EnergieStG): It UK: Renewable Transport Fuel Obligation (RTFO) accounts for transport biofuels and certification system **Transport** FI: Act of Excise Duty on Liquid Fuels, a taxation system, in which each component biofuels of a liquid fuel is taxed separately, based on its energy content and carbon dioxide emission, meaning reduced taxation for biofuels **DE: National Bioeconomy Strategy**

Biobased products

DE: National Bioeconomy Strategy

SE: Swedish Research and Innovation Strategy for a Bio-based Economy

Recommended new policy*: forest

Biomass Supply

Logistics

Forest Law

Law on National Parks

Forestry Development Strategy

Law on Environmental Protection

Strategy for Sustainable use of Natural Resources

Forest Act: Elaborate on restrictions related to sustainability (e.g. concerning de-/ re-/afforestation).

Regulation on recycling of waste wood

Forest Certification

Conversion

Distribution

End Use

Decree on feed-in tariffs

Green for growth fund

Regional energy efficiency programme for the Western Balkans

Western Balkans sustainable energy direct financing facility

Custom exemption for environmental equipment

German Climate and Technology Initiative

Combined Heat and Power Act

Decree on feed-in tariffs: introduce premiums for specific diameters cuttings; thinnings, etc.

Climate &
Energy Fund:
Subsidy
scheme wood
heating

Fixed premiums

Regulations

Financing

Information

^{*}Shaded boxes show recommended new measures

Recommended new policy: agriculture & dedicated crops

Biomass Supply

Logistics

Subsidies for agricultural production

Strategy for Sustainable use of Natural Resources

Law on Agricultural Land

Strategy of Agriculture and Rural Development

Law on Environmental Protection

Law on Agriculture and Rural Development

Standards for agricultural biomass

Conversion

Distribution

End Use

Decree on feed-in tariffs

Green for growth fund

Regional energy efficiency programme for the Western Balkans

Western Balkans sustainable energy direct financing facility

Custom exemption for environmental equipment

German Climate and Technology Initiative

Combined Heat and Power Act

Decree on feed-in tariffs: introduce premiums for agricultural residues and dedicated crops

Fixed premiums

Climate &
Energy Fund:
Subsidy scheme
heating with
agricultural
residues, pellets
from crops

Regulation on agricultural raw materials for biofuels and bioliquids

Regulations

Financing

Information

Recommended new policy: wastes

Conversion Distribution **Biomass Supply** Logistics **End Use** Decree on feed-in tariffs Rulebook on management of waste oils Green for growth fund Rulebook on management of waste Regional energy efficiency programme for the Western Balkans Western Balkans sustainable energy direct financing facility Custom exemption for environmental equipment German Climate and Technology Initiative Waste Management Strategy – improvement of existing WMS **Combined Heat and Power Act** Decree on feed-in tariffs: introduce premiums for biowastes Standards for biowastes

Fixed premiums

Biomethane injection

Regulations Financing Information

Conclusions

- Serbian national lignocellulosic biomass potential is substantial at around 9m dry tonnes / year (excluding primary forest harvest). Agriculture is the main source, forestry is substantial and wastes and dedicated crops sources are also significant.
- The existing policy framework forms a foundation for future support measures to be introduced.
- The study has recommended a number of new policies (and refinements to existing policies) that are based on Good Practice and can further facilitate mobilisation of lignocellulosic biomass for a bio based economy by 2030.

Further reading

- www.s2biom.eu
- Deliverable 1.8: A spatial data base on sustainable biomass cost-supply of lignocellulosic biomass in Europe methods & data sources. From: Dees, M., B. Elbersen, J. Fitzgerald,, M. Vis, P. Anttila, N. Forsell, J. Ramirez-Almeyda, D. García Galindo, B. Glavonjic, I. Staritsky, H. Verkerk, R. Prinz, A. Monti, S.Leduc, M. Höhl, P. Datta, R. Schrijver, M. Lindner, J. Lesschen, K. Diepen & J. Laitila (2016): http://www.s2biom.eu/en/publications-reports/s2biom.html
- www.biomass-tools.eu click in main menu on 'Biomass chain data' ---> 'Biomass characteristics'
- www.biomass-tools.eu click in main menu on 'Data downloads'



Project coordinator



Project partners

Scientific coordinator

Imperial College London





























































Maps: DLO Altera, 2016





